RESEARCH ARTICLE

Trauma quality indicators: internationally approved core factors for trauma management quality evaluation

Federico Coccolini^{1*}, Yoram Kluger², Ernest E. Moore³, Ronald V. Maier⁴, Raul Coimbra⁵, Carlos Ordoñez⁶, Rao Ivatury⁷, Andrew W. Kirkpatrick⁸, Walter Biffl⁹, Massimo Sartelli¹⁰, Andreas Hecker¹¹, Luca Ansaloni¹², Ari Leppaniemi¹³, Viktor Reva¹⁴, Ian Civil¹⁵, Felipe Vega¹⁶, Massimo Chiarugi¹, Alain Chichom-Mefire^{17,18}, Boris Sakakushev¹⁹, Andrew Peitzman²⁰, Osvaldo Chiara²¹, Fikri Abu-Zidan²², Marc Maegele²³, Mario Miccoli²⁴, Mircea Chirica²⁵, Vladimir Khokha²⁶, Michael Sugrue²⁷, Gustavo P. Fraga²⁸, Yasuhiro Otomo²⁹, Gian Luca Baiocchi³⁰, Fausto Catena³¹ and and the WSES Trauma Quality Indicators Expert Panel

Abstract

Introduction: Quality in medical care must be measured in order to be improved. Trauma management is part of health care, and by definition, it must be checked constantly. The only way to measure quality and outcomes is to systematically accrue data and analyze them.

Material and methods: A systematic revision of the literature about quality indicators in trauma associated to an international consensus conference

Results: An internationally approved base core set of 82 trauma quality indicators was obtained: Indicators were divided into 6 fields: prevention, structure, process, outcome, post-traumatic management, and society integrational effects.

Conclusion: Present trauma quality indicator core set represents the result of an international effort aiming to provide a useful tool in quality evaluation and improvement. Further improvement may only be possible through international trauma registry development. This will allow for huge international data accrual permitting to evaluate results and compare outcomes.

Keywords: Performance, Product, Morbidity, Mortality, System, Analysis, Outcome, Data, Planning, World

Background

Quality in medical care must be measured in order to be improved. Trauma management is part of health care, and by definition, it must be checked constantly. The only way to measure quality and outcomes is to systematically accrue data and analyze them. However, one of the main issues encountered in this activity is the

* Correspondence: federico.coccolini@gmail.com

R

¹General Emergency and Trauma Surgery Department, Pisa University Hospital, Via Paradisa, 2, 56124 Pisa, Italy

changes were made. The images or other third party material in this article are included in the article's Creative Commons licence, unless indicated otherwise in a credit line to the material. If material is not included in the article's Creative Commons licence and your intended use is not permitted by statutory regulation or exceeds the permitted use, you will need to obtain permission directly from the copyright holder. To view a copy of this licence, visit http://creativecommons.org/licenses/by/4.0/. The Creative Commons Public Domain Dedication waiver (http://creativecommons.org/publicdomain/zero/1.0/) applies to the data made available in this article, unless otherwise stated in a credit line to the data.

© The Author(s), 2021 Open Access This article is licensed under a Creative Commons Attribution 4.0 International License.

which permits use, sharing, adaptation, distribution and reproduction in any medium or format, as long as you give appropriate credit to the original author(s) and the source, provide a link to the Creative Commons licence, and indicate if

difficulty to obtain complete and affordable dataset. Health care systems as well as trauma systems are different. They are differently organized around the world; discrepancies exist between them. The profound differences in organizational models may reflect even in outcomes. The necessity to evaluate the quality of care in a local, national, and even international scale has been progressively considered more necessary in the last decades. Quality of care is characterized as "the degree to which health services for individuals and populations increase the likelihood of desired health outcomes and are





Open Access

World Iournal of

Emergency Surgery

Full list of author information is available at the end of the article

consistent with the current professional knowledge" [1]. Measurement and feedback of performance are integral to the concept of a system of care [2, 3]. Since the early 1970s, the evidence of several deaths due to suboptimal trauma care in the USA has led to the development of structured trauma systems [4]. With the development of organizational models, the number of preventable deaths has progressively decreased [2]. Quality improvement evaluates the performance of both individual providers and the systems in which they work [1].

Evaluation of quality of the service offered by health systems may be measured with quality indicators (QI).

QI are performance measures designed to compare actual care against ideal criteria for the purposes of quality measurement, benchmarking, and identifying potential opportunities for improvement [5].

The US national system was the first in developing a structured trauma quality indicators (TQI) list and in providing several tools in order to continuously check and improve results. At present, many different TQI sets exist. However, concomitant existing significant variations in the utilization of indicators and limited evidence to support the use of specific indicators over others do not allow for an exchange in TQI within the different systems [5]. In fact, around the world, trauma systems are at different points in the organizational progression. TQI list generally adopted in a system cannot be entirely applied in a different one. Actually, no clearly defined and internationally approved TQI sets exist. However, a core set of universally applicable TQI that may be transversally adopted by all trauma systems is needed. Subcategories of indicators may then be elaborated and tailored according to dedicated system analysis.

The aim of this paper is to present a list of internationally approved core items for trauma management quality evaluation.

Material and methods

A systematic revision of the literature about QI for evaluating trauma care was conducted. Researches were done on MEDLINE, Embase, CINAHL, Cochrane Database of Systematic Reviews, Cochrane Database of Abstracts of Reviews of Effects, and Cochrane Central Register of Controlled Trials from the earliest available date through May 31, 2019. To increase the sensitivity of the search, the grey literature and select journals by hand were investigated, reference lists to identify additional studies were reviewed, and experts in the field were contacted. Moreover, websites of the major surgical and critical care societies worldwide were investigated for obtaining QI (American College of Surgeons, American Association for the Surgery of Trauma, Eastern Association for the Surgery of Trauma, Western Trauma Association, American Trauma Society, International Trauma Anesthesia, and Critical Care Society, British Trauma Society, Panamerican Trauma Society, Trauma Association of Canada, European Society for Trauma and Emergency Surgery, Australasian Trauma Society, Orthopedic Trauma Association, Trauma.org, the Society of Trauma Nurses). To further enlarge the research, also the main web search engines were utilized (i.e., Google, Yahoo, Bing, and Baidu) using the following search terms: trauma, quality, indicator, and injury.

All articles identifying and/or proposing 1 or more QI focusing on prehospital care, hospital care, posthospital care, or secondary injury prevention were considered.

Moreover, main world trauma centers' TQI lists were analyzed. All the identified QI lists were then analyzed in order to summarize all retrieved indicators.

Once all the QI were summarized, an international expert panel web-based consensus survey was done to obtain a balanced QI list. Two hundred experts from all the 5 continents and from all the 6 WHO regions were asked to express their evaluation of importance (0–10 marks, where 0 was not relevant and 10 was very important) about all the proposed QI. Items with \geq 70% of preferences to values 8 to 10 have been accepted as important and passed through the next steps. During the survey, expert panel components had the opportunity to suggest further quality indicators they consider important and not present in the proposed list.

| Table | 1 | Prevention | and | structure | indicators |
|-------|---|------------|-----|-----------|------------|
| lable | | Prevention | and | structure | indicators |

| Category | Subcategory | Indicators | Patients |
|------------|---------------------|---|--------------|
| Prevention | | Activity to prevent and diffuse trauma risks and effect perception | All patients |
| | | Measurement of injury risk perception and behavioral changes following sensibilization programs | All patients |
| | | Psychological consequences in observers | All patients |
| | | Copycat event prevention | All patients |
| | | Direct medical cost quantification | All patients |
| | | Indirect cost quantification | All patients |
| Structure | Center preparedness | Presence of data registry | All patients |
| | | Staff training requirements | All patients |

Table 2 Process indicators (*TTA* Trauma Team Activation, *GCS* Glasgow Coma Scale, *TBI* traumatic brain injury, *ED* emergency department, *AIS* Abbreviated Injury Scale, *ISS* Injury Severity Score, *CT* computed tomography, *TEG* tromboelastography, *ROTEM* rotational thromboelastometry, *ICU* intensive care unit, *EX-LAP* explorative laparotomy, *SBP* systolic blood pressure, *OR* operating room, *E-FAST* extended focused assessment with sonography in trauma, *REBOA* resuscitative endovascular balloon occlusion of the aorta, *CNS* central nervous system)

| Category | Subcategory | Indicator | Patients |
|----------|------------------------|--|---|
| Process | Triage/ | Time to first medical contact (on scene) | All patients |
| | prehospital | Prehospital time | ISS > 16 |
| | | Time to definitive trauma center | All patients |
| | | Acute pain management | Patients with documented pain assessment |
| | | Intubation of unconscious patients | Prehospital GCS < 9 |
| | | Pelvic binder in pelvic fracture | Mechanically and/or hemodynamically unstable pelvic fractures (AIS 3-5) |
| | | Field triage rate (undertriage) | All patients |
| | | Patient in shock with documented blood pressure who dies with no Emerg. Dept. thoracotomy or REBOA placement | Patients died in ER arrived with a documented blood pressure |
| | Emergency | Trauma Team Activation (TTA) | Patients requiring TTA for whom TTA was activated |
| | dept. | Airway secured in ED for patients with GCS < 9 | Patients with GCS < 9 |
| | management | Tracheal intubation (GCS<9) | Patients with GCS < 9 |
| | | Adequate rewarming measures for hypothermia (temperature \leq 35 °C) | Patients admitted to a trauma center |
| | | Operative management of patients with an abdominal gunshot wound | Patients with a penetrating abdominal injury by firearm |
| | | Tetanus prophylaxis | All patients with exposed soft tissues |
| | | Antibiotics for open fractures | Number of patients with an open fracture receiving an antimicrobial agent within 1 h of hospital arrival |
| | | Time to cranial CT for patients with $GCS < 14$ | GCS < 14 |
| | | Patient with GCS < 13 has a head CT within 4 h of arrival in ED | Adult TBI: GCS < 13; pediatric TBI: GCS < 12 |
| | | Time to CT scan from ED admission | ED patients with blunt force injuries AND trauma team activation (TTA) OR ED documented GCS < 9, receiving C scan within 1 h of ED arrival |
| | | E-FAST in patient without CT | Patients without CT |
| | | Blood analysis performed/BE documented | All patients |
| | | Coagulation test (TEG/ROTEM) | All patients with active bleeding |
| | | ED stay $>$ 1 h for patients with GCS $<$ 9 or intubated (level I/II) | TBI patients with GCS \geq 4 or \leq 10 in a level I/II trauma center |
| | | ED stay > 1 h for patients admitted to ICU or OR | TBI patients with GCS \ge 4 or \le 8 or intubated in a level l/ trauma center |
| | | Massive trasfusion protocol activation | Patients with active bleeding and signs of shock |
| | | Time to start of blood transfusion | Patients with at least one unit transfused |
| | | Orthopedic response time > 30 min in emergent case | Patients with orthopedic trauma |
| | | Unplanned ICU admission | Patients primarily admitted to ward then moved to ICU |
| | Surgical management | Definitive bleeding control (in patients with PTM) | All patients age 18 years and older with an injury diagnos AND prescribed a massive transfusion who receive attempted definitive bleeding control (laparotomy, thoracotomy, percutaneous therapy) within 30 min of the massive transfusion prescription |
| | Trauma | Time to first emergency surgery | Operated patients |
| | | Delay to OR-EX-LAP (> 2 h): trauma | Operated patients |
| | | Time to laparotomy $< 1\ h$ for patients with a proven intra- abdominal bleeding causing hypotension | SBP < 90 or requires > 4 units of packed red blood cells i the first hour for hemorrhage due to injury |
| | | | |

Table 2 Process indicators (*TTA* Trauma Team Activation, *GCS* Glasgow Coma Scale, *TBI* traumatic brain injury, *ED* emergency department, *AIS* Abbreviated Injury Scale, *ISS* Injury Severity Score, *CT* computed tomography, *TEG* tromboelastography, *ROTEM* rotational thromboelastometry, *ICU* intensive care unit, *EX-LAP* explorative laparotomy, *SBP* systolic blood pressure, *OR* operating room, *E-FAST* extended focused assessment with sonography in trauma, *REBOA* resuscitative endovascular balloon occlusion of the aorta, *CNS* central nervous system) (*Continued*)

| Category | Subcategory | Indicator | Patients |
|----------|---------------|---|---|
| | | Time to surgery in patients with shock | SBP < 90 |
| | | Patients with bleeding pelvic fracture who die within 60 min from ED arrival without preperitoneal pelvic packing or REBOA placement | Patients with bleeding pelvic fracture |
| | Neurosurgical | Time to surgical brain decompression | TBI with indication for decompression |
| | | Patients with epidural or subdural hematoma receiving craniotomy > 4 h after arrival | Patients with epidural or subdural hematoma |
| | | Enteral or parenteral feeding for severe head injury patients $<7\ \mbox{days}\ \mbox{post-injury}$ | TBI patients with GCS \leq 10 |
| | | Failure monitoring of intracranial pressure in severe TBI with pathological CT finding | Severe TBI |
| | Orthopedic | Open fracture grade 3 to $OR > 8 h$ | Open fracture grade 3 |
| | | Open long bone fracture surgery < 6 h | Open fracture of the tibia, fibula, humerus, radius, or ulna |
| | | Patient with pelvic fracture and hemodynamic instability on ED arrival with provisional stabilization of pelvic ring fracture within 12 h from arrival at the trauma center | Patients with SBP $<$ 90 or requiring $>$ 4 units of packed red blood cells in the first hour |
| | | Open fracture grade 1 or 2 to OR >16 h | Open fracture grade 1 or 2 |
| | | Open fractures—stabilized > 24 h | Long bones open fractures |
| | Vascular | lschemic limb revascularized < 6 h | Ischemic limb following vascular trauma |
| | | Time to restore perfusion | Ischemic limb following vascular trauma |
| | | Deep vein thrombosis prophylaxis (within 24 h) in immobile patients | Patients immobilized \geq 24 h (without CNS bleeds or spine/ CNS surgery within 24 h) |
| | | Patients who experienced limb amputation without previous vascular shunt placement | Patients with limb amputation |

Results of the survey were analyzed and discussed during an international event in Pisa, Italy, on September 27, 2019. Then, results of discussion were diffused for a further international round of evaluation and discussion between international panels of recognized experts in the field. Through subsequent rounds of evaluation, in a modified Delphi process, the manuscript reached the definitive version together with the definitive TQI core list.

Results

After systematic reviews of the existing literature about TQI and the trauma center/society protocol and TQI lists, a total of 1288 indicators were obtained. After analysis and elimination of duplicate QI or integration of the similar ones into a single comprehensive indicator, 89 were proposed for international evaluation. After international round, 82 were considered to be included into the definitive list (Tables 1, 2, 3, and 4).

Average agreement was of 97% within the different experts about the different QI.

Participating centers and surgeon distribution across the different hospitals in the World Health Organization (WHO) regions are presented in Figs. 1 and 2. Answers were analyzed, and the distributions of the importance given to the different indicators have been reported in Figs. 3 and 4 showing some variation within the different the WHO regions.

The different regions showed homogeneous differences in perceiving the importance of the different items for the different answers (Fig. 3) and for the centroid of the average of the various answers (Fig. 4).

Categories into which TQI have been divided are as follows:

- Prevention
- Structure
- Process
- Outcome
- Post-traumatic management
- Society integrational effects

Discussion

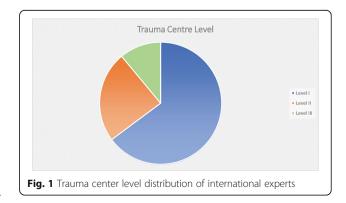
According to the WHO definitions, quality comprises three elements: structure, process, and outcome [1].

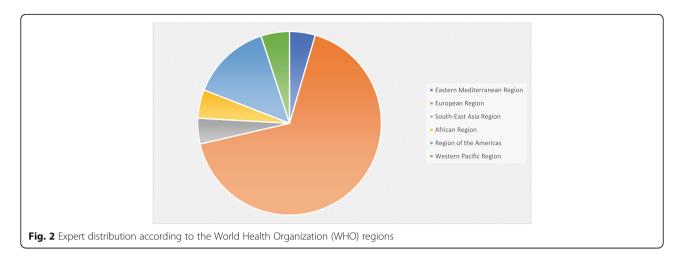
| Category | Subcategory | Indicator | Patients |
|------------------------------|-------------------------------|--|---|
| Outcome | Admission data | ICU lenght of stay | Patients admitted to ICU |
| | | Lenght of stay | All patients |
| | | Ventilator-associated events (VAE) | All patients |
| | Adverse events (according to | Complications during hospital stay | All patients |
| | Clavien-Dindo classification) | Pulmonary embolus | All patients |
| | Mortality | Mortality rate | Admitted patients |
| | | Death < 48 h after arrival | All patients |
| | | Deaths >1 h after arrival occur on ward (not in ED) | Vital signs on arrival |
| | | Death > 48 h after arrival | All patients |
| | | Mortality in severe TBI | Severe TBI |
| | | Penetrating injury mortality | Patients with penetrating injury |
| | | Blunt multisystem injury mortality | Patients with multisystem injury |
| | | Blunt single-system mortality | Patients with single-system injury |
| | | TBI deaths $>$ 3 h following arrival in level III/IV center | TBI with GCS >12 and max head AIS > max AIS in other anatomic regions |
| | Failure to rescue (severe) | Patients died with unsolved severe complication | Patients who died among those with Clavien-Dindo grades 3–5 complications |
| | Functional outcome | Evaluation of patient functional status (at hospital) | All patients |
| | Outcomes review | Peer review of trauma deaths to evaluate quality of care and determine whether the death was potentially preventable | Dead patients |
| | Early post-op events | Tertiary survey | All patients |
| | | Unexpected return to OR | All operated patients with no ongoing damage control surgery |
| Post-traumatic management | | Long-term physical disability facilities/support | All patients |
| | | Psychological disability facilities/support | All patients |
| | | Behavioral change and secondary health loss quantification | All patients |
| | | Tangible costs quantification | All patients |
| | | Intangible costs quantification | All patients |
| Society | | Observer consequences evaluation/support | All patients |
| integrational effects | | Carer consequences evaluation/support | All patients |
| | | Dependent consequence evaluation/support | All patients |

Table 3 Outcome, post-traumatic management, and society integrational effect indicators (*VAE* ventilator-associated events, *TBI* traumatic brain injury, *ED* emergency department, *ICU* intensive care unit, *OR* operating room)

Table 4 Secondary analysis of primary indicators

- 1. Error in management
- 2. Error in judgment, deviation for internal protocols
- 3. Error in diagnosis
- 4. Error in technique
- 5. Provider errors:
- Treatment below the standard of care
- Missed injuries
- Error in prioritizing order of work up
- Missing trauma scores: RTS, ISS, NISS, TRISS, etc.
- $\,$ 6. Morbidity and mortality rates in frail patients (i.e., elderly or transplanted)





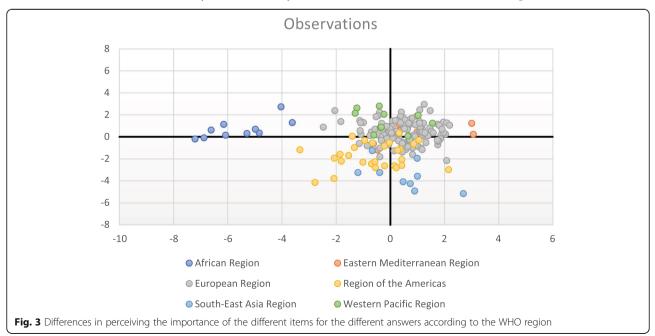
Structure refers to stable, material characteristics (infrastructure, tools, technology) and the resources of the organizations that provide care and the financing of care (levels of funding, staffing, training, skills, payment schemes, incentives) [1].

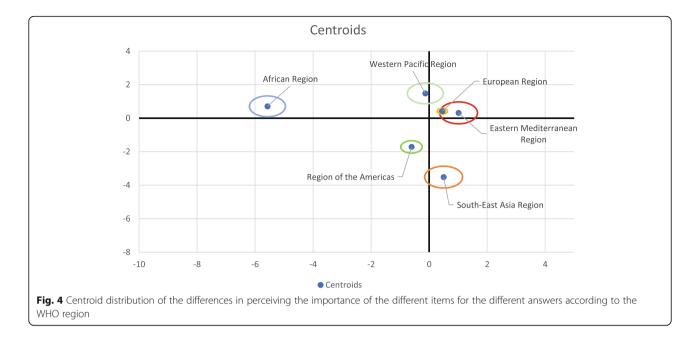
Process is the interaction between caregivers and patients during which structural inputs from the health care system are transformed into health outcomes. The process is the actual provision of medical care to the patient [1].

Outcomes can be measured in terms of health status, deaths, or disability-adjusted life years—a measure that encompasses the morbidity and mortality of patients or groups of patients. Outcomes also include patient satisfaction or patient response to the health care system [1].

At present, however, trauma system evolution must take into consideration the necessity to relate the system to the context into which it operates. For this reason, quality evaluation must comprise some more aspects influenced by and influencing the trauma patient's management.

Present manuscript aims to answer to the recognized necessity of an international agreement about a QI core set. Quality improvement is mainly a behavioral change, and it is impossible to change if no shared and agreed points exist. Shared and largely approved and agreed-on QI are needed to improve quality not in a competitive view but in a reciprocal improvement behavior. It is not possible to proceed with a transparent, explicit, systematic, data-driven performance measurement if there is no agreement upon indicators and measures. A very high number of existing proposed TQI have been searched, reported, and resumed. For sure, search may not have been exhaustive, despite the evaluation of





multiple databases using comprehensive research strategies and imposing no language restrictions. As a counterpart, the very high number of redundant indicators clearly shows how it approximated the completeness. We can assume that very few eventual other QI may have been not considered.

Present paper demonstrated that a common set of clearly defined, evidence-based, broadly accepted trauma QIs does not exist. A large group of heterogeneous indicators are diffusely and non-homogeneously utilized. Moreover, the vision and perception of TQI across the world is widely different as clearly shown in Figs. 3 and 4. This different perception is the reflection of different cultural and organizational models, and at the same time, it results in slightly different priorities. However, present international effort aims also to balance the differences in a shared TQI in order to promote intersystem comparison and improvement.

One of the main factors emerging from the analysis is the imbalance existing between QIs evaluating prehospital, in-hospital, and posthospital management. In fact, current literature universally focused on in-hospital phase of trauma care. Very few QIs are dedicated to the analysis of the pre- and posthospital phases. This reflects the lack in organizational systems, indifferently from the WHO region and from the resources of the system. This may be due to a disconnect between the professional figures reflecting on the three phases of trauma management. The in-hospital phase is diffusely considered the most important. For this reason, organizational efforts are maximized in this part with very few resources dedicated to the others. However, it should be stressed as the pre- and posthospital phases may strongly impair the effectiveness of the in-hospital trauma management. Lastly, prevention phase is not considered nor evaluated at all.

Donabedian stratification of healthcare QIs into structure, process, and outcome evaluation is valid and diffusely accepted [6-8]. However, as trauma involves more than the hospital and may impact on multiple different levels of the sanitary and economical systems, its quality management evaluation should encompass more than the already defined three key-points. It must consider the system in which the "structure" is included in, and international trauma registries must consider obtaining data even regarding socio-economical setting together with the performance of the specific hospital/ system.

This paper proposes a six level stratification of TQI: prevention, structure, process, outcome, post-traumatic management, and society integrational effects.

Quality measures other than mere hospital morbidity and mortality and management process are strongly needed to evaluate the real outcome dimensions referring to trauma prevention, health-related quality-of-life, psychosocial impact of the injury, etc. with the aim of providing a more refined specificity for all the different components of patient care.

All these phases reflect even direct and indirect costs that may be even very important in a national and international view. For these reasons, they should also be included into trauma system quality evaluation. Cost evaluation however should be done at a local or national level. International cost comparison may be impossible or at least useless due to vastly different organizational/ legal/economical models. Lastly, a need to improve the science behind the development, validation, and use of indicators is urgent.

Conclusion

Present trauma quality indicator core set represents the result of an international effort aiming to provide a useful tool in quality evaluation and improvement. Further improvement may only be possible through international trauma registry development. This will allow for huge international data accrual permitting to evaluate results and compare outcomes.

Abbreviations

QI: Quality indicators; TQI: Trauma quality indicators; WHO: World Health Organization; TTA: Trauma Team Activation; GCS: Glasgow Coma Scale; TBI: Traumatic brain injury; ED: Emergency department; AIS: Abbreviated Injury Scale; ISS: Injury Severity Score; CT: Computed tomography; TEG: Tromboelastography; ROTEM: Rotational thromboelastometry; ICU: Intensive care unit; EX-LAP: Explorative laparotomy; SBP: Systolic blood pressure; OR: Operating room; E-FAST: Extended focused assessment with sonography in trauma; REBOA: Resuscitative endovascular balloon occlusion of the aorta; CNS: Central nervous system; VAE: Ventilator-associated events

Acknowledgements

None

WSES Trauma Quality Indicators Expert Panel

Zygimantas Kuliesius¹, Luigi Conti², Agron Dogjani³, Jae Gil Lee⁴, Heitor Consani⁵, Domenico Russello⁶, Marina Bortul⁷, Teresa Gimenez Maurel⁸, Hossein Samadi Kaf⁹, Harissou Adamou¹⁰, Vasilescu Alin¹¹, Umberto Robustelli¹², Norio Sato¹³, Charalampos Seretis¹⁴, Martha Quiodettis¹⁵, Carlos Augusto Gomes¹⁶, Victor Kong¹⁷, Andee Dzulkarnaen Zakaria¹⁸, Ali Guner¹⁹ Mahir Gachabayov²⁰, Sharfuddin Chowdhury²¹, Francesco Pata²², Alberto Garcia²³, Miran Rems²⁴, Koray Das²⁵, J.G. Riedel²⁶, Konstantinos Lasithiotakis²⁷, Ruslan Sydorchuk²⁸, Larysa Sydorchuk²⁹, Eftychios Lostoridis³⁰, Alexander Buia³¹, Michael McFarlane³², Renzo Ciani³³, Virginia María Durán Muñoz-Cruzado³⁴, Dario Tartaglia³⁵, Orestis Ioannidis³⁶, Måns Muhrbeck³⁷, Martin Reicher²⁶, Francesco Roscio³⁸, Marco Ceresoli³⁹, Dimitrios Tsiftsis⁴⁰, Alfie Kavalakat⁴¹, Tadeja Pinta⁴², George Georgiou⁴³, Gabriele Ricci⁴⁴, Rajashekar Mohan⁴⁵, Sten Saar⁴⁶, Isidoro Di Carlo⁶, Arda Isik⁴⁷, Ali Yasen Yasen Mohamed Ahmed⁴⁸, Ricardo Alessandro Teixeira Gonsaga⁴⁹, Fabrizio Sammartano⁵⁰ Luis Tallon-Aguila⁷⁴, Tomohisa Shoko⁵¹, Jeremy Hsu⁵², Yoshiro Kobe³³, Chris-tian Galatioto³⁵ Luigi Romeo⁵⁴, Mauro Podda⁵⁵, Andrea Mingoli⁵⁶, Rafael Cas-tro Delgado⁵⁷, Gerald Ekwen⁵⁸, Vanlander Aude⁵⁹, Carles Olona⁶⁰, Paolo Boati⁶¹, Stefano Magnone⁶², Massimo Capaldi⁴⁴, Miklosh Bala⁶³, Edoardo Picetti⁶⁴, Ionut Negoi⁶⁵, Kenneth Y. Y. Kok⁶⁶, Asri Che Jusoh⁶⁷, Bruno Amato⁶⁸, Gab<u>r</u>iela Elisa Nita⁶⁹, Andrew de <u>B</u>eaux⁷⁰, Zaza Demetrashvili⁷¹, B. Justin Davies⁷², Jae II Kim⁷³, André Pereira⁷⁴, Luca Fattori³⁹, Ciro Paolillo⁷⁵, Wagih Ghannam⁷⁶, Fernando Machado Rodriguez⁷⁷, Luca Berardi⁷⁸, Maria Gioffrè Florio⁷⁹, Matthias Hecker⁸⁰, Vincent Dubuisson⁸¹, Donal B. O'Connor⁸², Nicola De'Angelis⁸³, Ivan Dobric⁸⁴, Damien Massalou⁸⁵, Per Örtenwall⁸⁶, Emmanouil Pikoulis⁸⁷, Bakarne Ugarte-Sierra⁸⁸, W.P. Zuidema⁸⁹, Aristotelis Kechagias⁹⁰, Sanjay Marwah⁹¹, Andrey Litvin⁹², Ioannis Nikolopoulos⁹³, Antonio Pesce⁹⁴ Selman Uranues⁹⁵, Davide Luppi⁹⁶, Sascha Flohe⁹⁷, Aleix Martínez-Pérez⁹⁸, Manuel Lorenzo⁹⁹, Luigi Branca Vergano¹⁰⁰, Mario Manca¹⁰¹, Paolo Mala-carne¹⁰², Hayato Kurihara¹⁰³, Sandy Widder¹⁰⁴, Marsia Pucciarelli³⁵, Fabio Monzani¹⁰⁵, Pietro Brambillasca¹⁰⁶, Davide Corbella¹⁰⁶, Ferdinando Agresta¹⁰⁷, Lynne Moore¹⁰⁸, Luis Antonio Buonomo¹⁰⁹, Amos O. Adeleye¹¹⁰, Dennis Kim¹¹¹, Massimiliano Veroux⁴⁴, Timothy Craig Hardcastle¹¹², Salomone Di Saverio⁷², Alfonso Recordare¹¹³, Ines Rubio-Perez¹¹⁴, Sergey Shlyapnikov¹¹⁵, Razrim Rahim¹¹⁶, Gustavo Miguel Machain Vega¹¹⁷, Kessel Boris¹¹⁸, Robert Sawyer¹¹⁹, Oussama Baraket¹²⁰, Kjetil Soreide¹²¹, Clemens Weber¹²², Chen-June Seak¹²³, Simon Herman¹²⁴, Emiliano Gamberini¹²⁵, Silvia Costa¹²⁶, Gualtiero Mazzocconi¹²⁷, Edgard Lozada¹²⁸, Dimitrios Manatakis¹²⁹, Varu Lohsiri-wat¹³⁰, Adamu Ahmed¹³¹, Bahaa Elbery¹³², Guido Alberto Massimo Tiberio¹³³, Massimo Santini¹³⁴, Luca Mellace¹³⁵, Cathrine Harstad Enoksen¹³⁶, Piotr Major¹³⁷, Dario Parini¹³⁸, Mario Improta¹³⁹, Paola Fugazzola¹³⁹, Silvia Pini¹⁰², Gaetano Liberti¹⁴⁰, Costanza Martino¹²⁵, Lorenzo Cobianchi¹⁴¹, Gabriele Canzi¹⁴², Enrico Cicuttin¹⁴¹, Jakub Kenig¹⁴³, Mauro Zago¹⁴⁴, Sandro

Giannessi¹⁴⁵, Michelangelo Scaglione¹⁴⁶, Eugenio Orsitto¹⁴⁷, Roberto Cioni¹⁴⁸, Lorenzo Ghiadoni¹⁰⁵, Francesco Menichetti¹⁴⁹, Vanni Agnoletti¹²⁵, Gabriele Sganga¹⁵⁰, Paolo Prosperi¹⁵¹, Franco Roviello¹⁵², Paolo De Paolis¹⁵³, Giovanni Gordini¹⁵⁴, Francesco Forfori¹⁵⁵, Paolo Ruscelli¹⁵⁶, Francesco Gabrielli³⁹, Adolfo Puglisi³⁵, Andrea Bertolucci³⁵, Santino Marchi¹⁵⁷, Massimo Bellini¹⁵⁷, Sergio Casagli¹⁵⁸, Belinda De Simone¹⁵⁹, Fabio Carmassi¹⁴⁶, Stefano Marchetti¹⁴⁶, Marco Accorsini¹⁴⁶, Camilla Cremonini³⁵, Federica Morelli³⁵.

Republican Vilnius University Hospital, Vilnius, Lithuania

- ² Department of Surgery, G. Da Saliceto Hospital, Piacenza, Italy
- ³ Department of General Surgery and Trauma, University Hospital of Trauma, Tirana. Albania
- ⁴ Yonsei University College of Medicine, Seoul, Korea
- ⁵ Emergency section, Santa Casa, Piracicaba, Brazil
- ⁶ Department of Surgical Sciences and Advanced Technologies "G.F.
- Ingrassia", Cannizzaro Hospital, University of Catania, Catania, Italy
- ⁷ Surgical Department, University of Trieste, Trieste, Italy

⁸ General and Digestive Surgery, Miguel Servet University Hospital, Zaragoza, Spain

⁹ Faculty of Medicine, Tabriz University of Medical Sciences, Tabriz, Iran ¹⁰ Faculty of Health Sciences, University of Zinder, Zinder National Hospital, Zinder, Niger

¹¹ First Surgical Clinic, St. Spiridon Hospital, Grigore T. Popa University of Medicine and Pharmacy, Iasi, Romania

¹² AORN Antonio Cardarelli, Napoli, Italy

¹³ Dept. of Emergency and Critical Care Medicine, Ehime University Hospital, Toon, Japan

- ¹⁴ George Eliot Hospital NHS Trust, Warwickshire, UK
- ¹⁵ General Surgery dept., Hospital Santo Tomas, Panama City, Panama

¹⁶ Hospital Universitário Terezinha de Jesus, Faculdade de Ciências Médicas e da Saúde de Juiz de Fora - Suprema, Juiz de Fora, Brazil

¹⁷ Department of Surgery, University of KwaZulu Natal, Durban, South Africa
¹⁸ Department of Surgery, School of Medical Sciences, University Sains

Malaysia, Kelantan, Malaysia ¹⁹ Karadeniz Technical University, Dept. of General Surgery, Trabzon, Turkey ²⁰ Vladimir City Emergency Hospital, Vladimir, Russia

²¹ Trauma Center, King Saud Medical City, Riyadh, Saudi Arabia

²² Department of Surgery, Nicola Giannettasio Hospital, Corigliano-Rossano, Italy

²³ Division of Trauma and Acute Care Surgery, Fundación Valle del Lili, Cali,

Colombia

²⁴ Department of Abdominal and General Surgery, General Hospital Jesenice, Jesenice, Slovenia

²⁵ Adana City Education and Research Hospital, Adana, Turkey

²⁶ Dept. of General and Thoracic Surgery, University Hospital of Giessen, Giessen, Germany

²⁷ Department of General Surgery, University Hospital of Heraklion, Crete, Greece
²⁸ General Surgery Department, Bukovinian State Medical University,

Chernivtsi, Ukraine $^{\rm 29}$ Family Medicine and Primary Care Department, Bukovinian State Medical

University, Chernivtsi, Ukraine

³⁰ 1st Department of Surgery, Kavala General Hospital, Kavala, Greece ³¹ Department of General, Visceral and Thoracic Surgery, Asklepios Klinik Langen, Langen, Germany

³² Department of Surgery, Radiology, Anaesthetics and Intensive Care, University of the West Indies, Mona, Jamaica

³³ Aurelia Hospital, Roma, Italy

³⁴ General and Digestive Surgery Department, Virgen del Rocío University Hospital, Seville, Spain

³⁵ General Emergency and Trauma Surgery Department, Pisa University Hospital, Pisa, Italy,

³⁶ 4th Surgical Department, Medical School, Aristotle University of Thessaloniki, General Hospital "G. Papanikolaou", Thessaloniki, Greece ³⁷ Department of Surgery, and Department of Clinical and Experimental Medicine, Linköping University, Norrköping, Sweden

³⁸ Division of General Surgery, ASST Valle Olona, Busto Arsizio, Italy

³⁹ General Surgery Department, Milano-Bicocca University Hospital, Monza, Italy

⁴⁰ Emergency Department, Nikaia General Hospital, Piraeus, Greece

⁴¹ Department of surgery, Jubilee Mission Medical College, Thrissur, India

⁴² Department of Surgery, UMC Ljubljana, Ljubljana, Slovenia

⁴³ Surgical Department, Xanthi General Hospital, Xanthi, Greece

⁴⁴ General and Emergency Surgery, San Camillo-Forlanini Hospital, Roma, Italy ⁴⁵ Department of Surgery, K.S. Hegde Medical Academy, Mangalore, India

⁴⁶ North Estonia Medical Centre, Tallinn, Estonia

⁴⁷ General Surgery Department, Erzincan University, Erzincan, Turkey

⁴⁸ General Surgery, Khartoum Teaching Hospital, Sudan

⁴⁹ Surgery Trauma, Hospital Padre Albino, Catanduva, Brazil

⁵⁰ Trauma Team and General Surgery, ASST Niguarda, Milano, Italy

⁵¹ Emergency and Critical Care Medicine, Tokyo Women's Medical University Medical Center East, Tokyo, Japan

⁵² Trauma, Westmead Hospital, Westmead, Australia

⁵³ Dept. of Surgery, Chiba Emergency Medical Center, Chiba, Japan

⁵⁴ Emergency Surgery Unit, Arcispedale Sant'Anna, Ferrara, Italy

⁵⁵ Department of Emergency Surgery, Cagliari University Hospital, Cagliari, Italy

⁵⁶ Surgery Dept., Policlinico Umberto I, Roma, Italy

⁵⁷ SAMU-Asturias, Oviedo University, Oviedo, Spain

⁵⁸ Surgery, JJ Dossen Memorial Hospital, Harper, Liberia

⁵⁹ University Hospital Ghent, Ghent, Belgium

⁶⁰ General and Digestive Surgery Dept., Joan XXIII University Hospital, Tarragona, Spain

⁶¹ ASST Santi Paolo e Carlo, Milano, Italy

⁶² General Surgery Unit, Papa Giovanni XXIII Hospital, Bergamo, Italy

⁶³ Hadassah Hebrew University Medical Center, Jerusalem, Israel

⁶⁴ Anesthesia and Intensive Care Dept., Parma University Hospital, Parma, Italy

⁶⁵ General Surgery, Emergency Hospital of Bucharest, Bucharest, Romania

⁶⁶ PAPRSB Institute of Health Sciences, University Brunei Darussalam, Bandar Seri Begawan, Brunei

⁶⁷ General Surgery, Kuala Krai Hospital, Kuala Krai, Malaysia

⁶⁸ Dpt. of Clinical Medicine and Surgery, AU Policlinico Federico II, Napoli, Italy

⁶⁹ General Surgery, Sant'Anna Hospital, Castelnovo ne' Monti, Italy

⁷⁰ Royal Infirmary of Edinburgh, Edinburgh, UK

⁷¹ Department of Surgery, Tbilisi State Medical University, Kipshidze Central University Hospital, Tbilisi, Georgia

⁷² Cambridge Colorectal Unit, Cambridge University Hospitals NHS

Foundation Trust, Addenbrooke's Hospital, Cambridge Biomedical Campus, Cambridge, UK

Dept. of Surgery, Inje University Ilsan Paik Hospital, Goyang, South Korea ⁷⁴ Department of Surgery, Centro Hospitalar e Universitário do São João, Porto, Portugal

⁷⁵ Emergency Department, ASST Spedali Civili di Brescia, Brescia, Italy

⁷⁶ General Surgery Department, Mansoura University Hospital, Mansoura, Egypt

Departamento de Emergencia, Hospital de Clínicas, Montevideo, Uruguay ⁷⁸ Trauma Center ed Emergenza Chirurgica, San Martino Polyclinic Hospital,

Genova, Italy

⁷⁹ DEA Emergenze, AOU Policlinico G. Martino, Messina, Italy

⁸⁰ Department of Respiratory and Critical Care Medicine, University Hospital Giessen, Giessen, Germany

⁸¹ Bordeaux University Hospital, Bordeaux, France

⁸² Tallaght University Hospital, Dublin, Ireland

⁸³ Department of Digestive, Hepato-Pancreato-Biliary Surgery and Liver Transplantation, Henri Mondor University Hospital, Paris, France

⁴ Clinical Hospital Centre Zagreb, Surgical Clinic, Zagreb, Croatia

⁸⁵ Acute Care Surgery, Centre Hospitalier Universitaire de Nice, Nice, France

⁸⁶ Dept. of Surgery, Sahlgrenska University Hospital, Gothenburg, Sweden

⁸⁷ 3rd Department of Surgery, Attiko Hospital, Athens, Greece

⁸⁸ Department of General Surgery, Galdakao-Usansolo Hospital, Bizkaia, Spain

⁸⁹ Trauma surgery, Amsterdam UMC, Amsterdam, The Netherlands

⁹⁰ Department of Surgery, Kanta-Häme Central Hospital, Hämeenlinna, Finland ⁹¹ Department of Surgery, Pt. B.D., PGIMS, Rohtak, India

⁹² Department of Surgical Disciplines, Immanuel Kant Baltic Federal University, Regional Clinical Hospital, Kaliningrad, Russia

⁹³ Lewisham and Greenwich NHS Trust, London, UK

⁹⁴ Department of Medical and Surgical Sciences and Advanced Technologies

"G.F. Ingrassia", University Hospital of Catania, Catania, Italy

Department of Surgery, Medical University of Graz, Graz, Austria

⁹⁶ General and Emergency Surgery, IRCCS Reggio Emilia, Reggio Emilia, Italy

97 Städt. Klinikum Solingen, Solingen, Germany

⁹⁸ Department of General and Digestive Surgery, Hospital Universitario Doctor Peset, Valencia, Spain

⁹⁹ Surgery Methodist Hospital, Dallas, Texas, USA

¹⁰⁰ Orthopedic Department, Bufalini Hospital, Cesena, Italy

¹⁰¹ Versilia Hospital, Lido di Camaiore, Italy

¹⁰² Anesthesia and Intensive Care Unit PS, Pisa University Hospital, Pisa, Italy ¹⁰³ Emergency Surgery and Trauma Unit, Humanitas Research Hospital,

Rozzano, Italy

¹⁰⁴ Department of Surgery, University of Alberta, Edmonton, Canada

¹⁰⁵ Dept. Clinical and Experimental Medicine, Pisa University Hospital, Pisa, Italy ¹⁰⁶ Department of Anesthesia, Hospital Papa Giovanni XXIII, Bergamo, Italy

¹⁰⁷ General Surgery Dept., Civil Hospital, Adria, Italy

¹⁰⁸ Universite Laval, Quebec, Canada

¹⁰⁹ Hospital "Dr. Alberto Balestrini" La Matanza, Buenos Aires, Argentina

¹¹⁰ Department of Surgery, College of Medicine, University of Ibadan, and

Department of Neurological Surgery, University College Hospital, UCH, Ibadan, Nigeria

¹¹¹ Department of Surgery, Harbor-UCLA Medical Center, Torrance, California, USA

¹¹² Department of Trauma ICU, IALCH, University of KwaZulu-Natal, Durban, South Africa

¹¹³ General and Emergency Surgery Department, Angel Hospital, Venezia,

Italy 114 General Surgery Department, Hospital Universitario La Paz, Madrid, Spain 115 Transpire Caro Instituite n.a. Dianelidze, ¹¹⁵ Surgical Infections Department, Emergency Care Institute n.a. Djanelidze, Saint Petersburg, Russia

¹¹⁶ Department of Surgery, Port Dickson Hospital, Negeri Sembilan, Malaysia

¹¹⁷ Universidad Nacional de Asuncion, Facultad de Ciencias Medicas, Hospital

de Clinicas, San Lorenzo, Paraguay

¹¹⁸ Surgical Division, Hillel Yaffe Medical Center, Hadera, Israel

¹¹⁹ Western Michigan University, Kalamazoo, Michigan, USA

¹²⁰ General Surgery, Hospital Habib Bouguefa de Bizerte, Bizerte, Tunisia

¹²¹ Department of Gastrointestinal Surgery, Stavanger University Hospital,

Stavanger, Norway ¹²² Department of Neurosurgery, Stavanger University Hospital, Stavanger, Norway

¹²³ Department of Emergency Medicine, Lin-Kou Medical Center, Chang Gung Memorial Hospital, Taoyuan, Taiwan; College of Medicine, Chang Gung University, Taoyuan, Taiwan

¹²⁴ Department of Traumatology, UMC Ljubljana, Ljubljana, Slovenia

¹²⁵ Anesthesia and Intensive Care Unit, Bufalini Hospital, Cesena, Italy

¹²⁶ Surgery, CHVNG/E, EPE, Vila Nova de Gaia, Portugal

¹²⁷ Surgery, Sandro Pertini Hospital, Roma, Italy

¹²⁸ Departament of Surgery, Hospital Regional de Alta Especialidad del Bajío, León, México

¹²⁹ Department of Surgery, Athens Naval and Veterans Hospital, Athens, Greece;

¹³⁰ Faculty of Medicine, Department of Surgery, Siriraj Hospital, Mahidol University, Bangkok, Thailand

¹³¹ Surgery, Ahmadu Bello University Teaching Hospital Zaria, Zaria, Nigeria

¹³² General Surgery, Al-Hussein University Hospital, Cario, Egypt

¹³³ Surgical Clinic, Department of Clinical and Experimental Sciences,

University of Brescia, ASST Spedali Civili di Brescia, Brescia, Italy

Emergency Medicine Department, Pisa University Hospital, Pisa, Italy

¹³⁵ San Carlo Borromeo Hospital, Milano, Italy

¹⁴⁰ Neurosurgery, Pisa University Hospital, Pisa, Italy

145 General Surgery, San Jacopo Hospital, Pistoia, Italy

University Medical College, Kraków, Poland

Pavia, Italy

Milano, Italy

Lecco, Italy

¹³⁶ Orthopaedic Department, Stavanger University Hospital, Stavanger,

Norway¹³⁷ 2nd Department of General Surgery, Jagiellonian University Medical College, Krakow, Poland

¹³⁸ General Surgery, Santa Maria della Misericordia Hospital, Rovigo, Italy

¹³⁹ General, Emergency and Trauma Surgery Department, Bufalini Hospital, Cesena, Italy

¹⁴¹ University of Pavia, Department of General Surgery, IRCCS San Matteo,

¹⁴³ Department of General, Oncologic and Geriatric Surgery, Jagiellonian

¹⁴⁴ Department of General Surgery, General Surgery Unit, Lecco Hospital,

¹⁴² Maxillofacial Surgery Unit, Emergency Department, ASST Niguarda,

- ¹⁴⁶ Orthopaedic Department, Pisa University Hospital, Pisa, Italy
- ¹⁴⁷ Radiology Unit, Emergency Department, Pisa University Hospital, Pisa, Italy
- ¹⁴⁸ Division of Interventional Radiology, Pisa University Hospital, Pisa, Italy
- ¹⁴⁹ Infectious Diseases Clinic, Pisa University Hospital, Pisa, Italy

¹⁵⁰ Department of Emergency Surgery, "A. Gemelli Hospital", Catholic University of Rome, Roma, Italy

¹⁵¹ Emergency Surgery Unit, Careggi University Hospital, Firenze, Italy

¹⁵² Unit of Surgical Oncology, Department of Medicine, Surgery and Neurosciences, University of Siena, Siena, Italy

- ¹⁵³ General Surgery Dept., Gradenigo Hospital, Torino, Italy
- ¹⁵⁴ Anesthesia and Critical Care, Ospedale Maggiore, Bologna, Italy
- ¹⁵⁵ ICU Dept., Pisa University Hospital, Pisa, Italy

¹⁵⁶ Emergency Surgery Unit, Torrette Hospital, Polytechnic University of Marche, Torrette, Italy

¹⁵⁷ Gastrointestinal Unit, Department of Translational Sciences and New

- Technologies in Medicine and Surgery, Pisa University Hospital, Pisa, Italy
- ¹⁵⁸ Neuro ICU dept. Pisa University Hospital, Pisa, Italy

¹⁵⁹ Département de Chirurgie Viscérale, Centre Hospitalier Poissy/Saint Germain en Laye, Poissy, France

Authors' contributions

FC, YK, EM, RM, RC, CO, RI, AWK, WB, MS, AH, LA, AL, VR, IC, FV, MC, ACM, BS, AP, OC, FAZ, MM, MMi, MC, VK, MS, GPF, YO, GLB, and FCa contributed to the manuscript conception and draft, critically revised the manuscript, and contributed important scientific knowledge giving the final approval.

Funding

None

Availability of data and materials

Not applicable

Ethics approval and consent to participate Not applicable

Consent for publication

Not applicable

Competing interests

The authors declare no competing interests.

Author details

¹General Emergency and Trauma Surgery Department, Pisa University Hospital, Via Paradisa, 2, 56124 Pisa, Italy. ²Division of General Surgery, Rambam Health Care Campus, Haifa, Israel. ³Ernest E Moore Shock Trauma Center, Denver Health, Denver, CO, USA. ⁴Department of Surgery, Harborview Medical Center, University of Washington, Seattle, WA, USA. ⁵Riverside University Health System, Riverside, CA, USA. ⁶Division of Trauma and Acute Care Surgery, Fundación Valle del Lili, Cali, Colombia. ⁷VCU Medical Center, Richmond, VA, USA. ⁸General, Acute Care, Abdominal Wall Reconstruction, and Trauma Surgery, Foothills Medical Centre, Calgary, Canada. ⁹Department of Trauma and Acute Care Surgery, Scripps Memorial Hospital La Jolla, La Jolla, San Diego, CA, USA. ¹⁰General and Emergency Surgery, Macerata Hospital, Macerata, Italy. ¹¹Department of General and Thoracic Surgery, University Hospital of Giessen, Giessen, Germany. ¹²General, Emergency and Trauma Surgery Department, Bufalini Hospital, Cesena, Italy. ¹³Abdominal Center, Helsinki University Hospital, Helsinki, Finland. ¹⁴Department of War Surgery, Kirov Military Medical Academy, Saint-Petersburg, Russia. ¹⁵General and Emergency Surgery Dept., Auckland City Hospital, Auckland, New Zealand. ¹⁶Department of Surgery, Hospital Angeles Lomas, Mexico City, Mexico. ¹⁷Faculty of Health Sciences, University of Buea, Buea, Cameroon. ¹⁸Douala Gynaeco-Obstetric and Pediatric Hospital, Douala, Cameroon. ¹⁹General Surgery Department, University Hospital St George, Plovdiv, Bulgaria. ²⁰Department of Surgery, University of Pittsburgh School of Medicine, Pittsburgh, USA. ²¹Trauma Team and General Surgery, ASST Niguarda, Milan, Italy.²²Department of Surgery, College of Medicine and Health Sciences, UAE University, Al-Ain, United Arab Emirates. ²³Department of Trauma and Orthopedic Surgery, Cologne-Merheim Medical Center (CMMC), University Witten/Herdecke (UW/H), Cologne, Germany. ²⁴Statistic Dept., Pisa University, Pisa, Italy. ²⁵Centre Hospitalier Universitaire Grenoble Alpes, Grenoble, France. ²⁶Department of Emergency Surgery, City

Hospital, Mozyr, Belarus. ²⁷General Surgery Dept., Letterkenny Hospital, Letterkenny, Ireland. ²⁸Division of Trauma Surgery, School of Medical Sciences, University of Campinas, Campinas, Brazil. ²⁹Trauma and Acute Critical Care Center, Tokyo Medical and Dental University Hospital, Tokyo, Japan. ³⁰General Surgery, Brescia University Hospital, Brescia, Italy. ³¹Emergency and Trauma Surgery, Parma University Hospital, Parma, Italy.

Received: 28 December 2020 Accepted: 10 February 2021 Published online: 23 February 2021

References

- World Health Organization (WHO). Guidelines for trauma quality improvement programmes. Geneva, Switzerland: WHO Press; 2009. ISBN 9789241597746
- Gruen RL, Gabbe BJ, Stelfox HT, Cameron PA. Indicators of the quality of trauma care and the performance of trauma systems. Br J Surg. 2012; 99(Suppl 1):97–104.
- Gruen RL, Jurkovich GJ, McIntyre LK, Foy HM, Maier RV. Patterns of errors contributing to trauma mortality: lessons learned from 2594 deaths. Ann Surg. 2006;244:371–80.
- West JG, Trunkey DD, Lim RC. Systems of trauma care. A study of two counties. Arch Surg. 1979;114:455–60.
- Quality of Trauma for Adult Care Committee. Guide to quality indicators in adult trauma care. Calgary University. 2013 Jan. (https://site.cmg.io/scnresea rch/0000000144.pdf. Access July 2020)
- Donabedian A. An introduction to quality assurance in health care. New York, NY: Oxford University Press; 2003.
- Donabedian A. Evaluating the quality of medical care. Milbank Memorial Fund Q. 1966;44((3)(suppl)):166–206 Reprinted in Milbank Q. 2005;83(4):691– 729.
- Wyszewianski L, Wheeler J, Donabedian A. Market-oriented cost containment strategies and quality of care. Milbank Memorial Fund Q Health Soc. 1982;60(4):518–50.

Publisher's Note

Springer Nature remains neutral with regard to jurisdictional claims in published maps and institutional affiliations.

Ready to submit your research? Choose BMC and benefit from:

- fast, convenient online submission
- thorough peer review by experienced researchers in your field
- rapid publication on acceptance
- support for research data, including large and complex data types
- gold Open Access which fosters wider collaboration and increased citations
- maximum visibility for your research: over 100M website views per year

At BMC, research is always in progress.

Learn more biomedcentral.com/submissions

